## Erie County Industrial Development Agency MRB Cost Benefit Calculator

MRB group

Date April 12, 2023 Project Title 50 Gates Circle

Project Location 50 Gates Circle, Buffalo, NY 14209

## **Economic Impacts**

Summary of Economic Impacts over the Life of the PILOT Project Total Investment

\$3,465,838

#### Temporary (Construction)

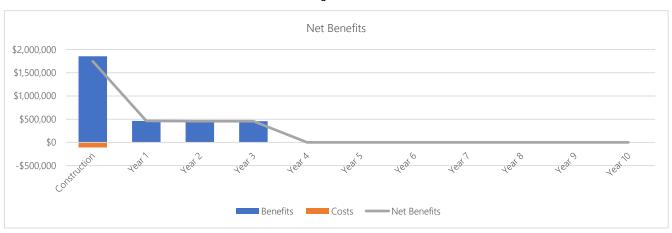


 Direct
 Indirect
 Total

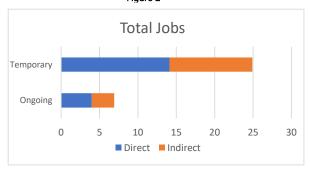
 Jobs
 4
 3
 7

 Earnings
 \$600,000
 \$694,080
 \$1,294,080

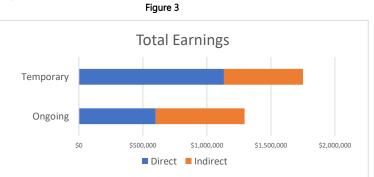
Figure 1



Net Benefits chart will always display construction through year 10, irrespective of the length of the PILOT. Figure 2



© Copyright 2021 MRB Engineering, Architecture and Surveying, D.P.C.



Ongoing earnings are all earnings over the life of the PILOT.

# **Fiscal Impacts**



Estimated Costs of Exemptions		
	Nominal Value	Discounted Value*
Property Tax Exemption	\$0	\$0
Sales Tax Exemption	\$95,375	\$95,375
Local Sales Tax Exemption	<i>\$51,775</i>	<i>\$51,775</i>
State Sales Tax Exemption	\$43,600	\$43,600
Mortgage Recording Tax Exemption	\$13,125	\$13,125
Local Mortgage Recording Tax Exemption	<i>\$4,375</i>	<i>\$4,375</i>
State Mortgage Recording Tax Exemption	<i>\$8,750</i>	\$8,750
Total Costs	\$108,500	\$108,500

### State and Local Benefits

	Nominal Value	Discounted Value*
Local Benefits	\$3,074,626	\$3,024,036
To Private Individuals	<u>\$3,044,940</u>	<u>\$2,994,852</u>
Temporary Payroll	\$1,750,860	\$1,750,860
Ongoing Payroll	\$1,294,080	\$1,243,992
Other Payments to Private Individuals	\$0	\$0
To the Public	<u>\$29,686</u>	<u>\$29,184</u>
Increase in Property Tax Revenue	\$0	\$0
Temporary Jobs - Sales Tax Revenue	\$14,554	\$14,554
Ongoing Jobs - Sales Tax Revenue	\$10,757	\$10,341
Other Local Municipal Revenue	\$4,375	\$4,289
State Benefits	\$158,337	\$155,732
To the Public	<u>\$158,337</u>	<u>\$155,732</u>
Temporary Income Tax Revenue	\$78,789	\$78,789
Ongoing Income Tax Revenue	\$58,234	\$55,980
Temporary Jobs - Sales Tax Revenue	<i>\$12,256</i>	\$12,256
Ongoing Jobs - Sales Tax Revenue	\$9,059	\$8,708
Total Benefits to State & Region	\$3,232,963	\$3,179,768

### Benefit to Cost Ratio

		Benefit*	Cost*	Ratio
	Local	\$3,024,036	\$56,150	54:1
	State	\$155,732	\$52,350	3:1
Grand Total		\$3,179,768	\$108,500	29:1

<sup>\*</sup>Discounted at 2%

### Additional Comments from IDA

)

Does the IDA believe that the project can be accomplished in a timely fashion?

Yes

© Copyright 2021 MRB Engineering, Architecture and Surveying, D.P.C.